# LIVE ONSITE & WEBCAST AUCTION

400,000 SQ. FT. MULTI-MILLION DOLLAR AEROSPACE MFG AUCTION

• MACHINE TOOLS • INSPECTION TOOLING • PLANT SUPPORT

SURPLUS TO THE FUTURE MANUFACTURING REQUIREMENTS OF

# BEACON INDUSTRIES

SALE DATE: WEDNESDAY, AUGUST 14th, 10:30 AM (ET)



Most CNC
Machines Available
For Sale Immediately
Through Private
Negotiation!
Contact Auctioneer

# **AUCTION SITE:**

549 CEDAR STREET NEWINGTON, CT

LOCATION #2: 85 GRANBY STREET BLOOMFIELD, CT



OLYMPIA # V-60-L CNC VERTICAL TURNING CENTER





MORI-SEIKI # SL-65B CNC TURNING CENTER

DAEWOO PUMA # 450-A CNC TURNING CENTER

INSPECTION DATE: TUESDAY, AUGUST 13<sup>TH</sup>, 9 AM TO 5 PM AT BOTH PLANTS PLEASE SEE PAGE 19 FOR IMPORTANT INSPECTION INFORMATION & SCHEDULE



Sale under Management of:

Thomas Industries, Inc.

2414 Boston Post Road, Guilford, CT 06437-2310 Phone (203) 458-0709 • Fax (203) 458-0727 email: gavel@thomasauction.com • www.thomasauction.com



# **EXCEPTIONAL OFFERING OF HIGH QUAL**

### CNC VERTICAL TURNING CENTERS

(NEW 2009) HANKOOK # VTC-160E CNC Vertical Turning Center W/ full "C" axis and live tooling, (24) Automatic Tool Changer, No.50 taper, 63" Dia. 3-jaw power chuck with (3) top jaws, T-Slotted for (4) faceplate jaw use, (4) faceplate iaws, Table load cap, 22,100 lbs., Max, Turnina Dia. 78 3/4", Max. Turning Height 55.1", Max. Swing 78 3/4", X-axis travel 75", Z-axis travel 35.4", Vertical travel of cross rail 27.8", Index of table "C" .001", "C" axis speed 3.333 RPM, milling speeds 15-1500 RPM, Milling Drive 25 HP, Table Drive 60 HP, Table Speeds: (2) Range 0.7-71 & 72 -280 RPM, Way Covers, Hardened ways, Automatic chip conveyor, Full coolant enclosure & FANUC 31i-A CNC Control, S/N 40F0881

(New 2004) OLYMPIA # V-60-L CNC Vertical Turning Center W/ full "C" axis and live tooling, (24) Automatic Tool Changer, 66"Dia. Combination Hyd. Power/Manual 3-jaw chuck with (4) single slots for use of (4) faceplate jaws, Max. Swing 80", Max. Turning dia. 80", Max. Under Rail 56.1", Max. Under Tool 42.2", Max. Table Load 65,000 lbs., Vertical Ram Travel 39.4", Saddle Travel -56.3"/+56.3", Rail Vertical Travel 28.3", 25 HP Live spindle drive, Live speeds to 3000 RPM, ISO 50 taper, Table Speeds 5-450 RPM, 80 HP Drive, Full Coolant enclosure, Automatic chip conveyor, Way covers & GE FANUC 180i-M CNC Control, S/N 2002-468

### (New 2000) OKUMA & HOWA # V-80R CNC "2-Axis" Vertical Turning Center W/ 40" Max. Turning Diameter, 33" Max. Turning Length, 24" 3-Jaw Chuck, Spindle Speeds in (2) Ranges 4 -1,250 R.P.M., (12) Station Tool Turret, Travels: X-18.5", Z-33", 629.2 IPM Rapid Traverse Rate, .0001-18.19 I.P.R. Cutting Feed Rate, Chip Conveyor, Constant Surface Speed, 30/18.5 H.P., Coolant System, Full Enclosure & FANUC

18i-T CNC Control, S/N 9009

(2) EX-CELL-O # 453 "2-Axis" CNC Vertical Turning Centers W/ Square turret & Power indexing, Max. Swing 36", Vert. Travel of Turret Head 20", Horizontal Travel of Turret Head 15", Table speeds 36-360RPM, Table Dia. 30", with 36" Dia. Fixture plate, Work Height. 20", 60 HP AC Drive, Pan & Coolant System, New AC Drive, Hydraulic System & Retrofitted Mitsubishi CNC Control in 1997, S/N 453-0026, 453-004

(3) EX-CELL-O # 452 "2-Axis" "Twin Head" CNC Vertical Turning Centers W/ Hexagon Turrets & Power indexing, Table Dia. 30", Work height 39.25", Coolant System, Travels: X-Axis 18", Z-Axis 24" (vertical), Max. Swing 30", Table Speeds 30-900 RPM & Allen Bradley 7360 CNC Control, S/N 452-0012, 452-0013

EX-CELL-O # 453 "2-Axis" CNC Vertical Turning Center W/ Square turret & power indexing, Swing 40", Table Dia. 30", Vert. Travel of Turret 20", Horizontal Travel of Turret 15", Table Speeds 36-360 RPM, Work height 20", 20 HP DC Drive & GE Mark Century control, S/N 453-0002

(EX-CELL-O PHOTOS ON PAGE 16)

### HANKOOK # VTC-160E CNC VERTICAL TURNING CENTER

















CONTROL

### **OLYMPIA # V-60-L CNC VERTICAL TURNING CENTER**





**OLYMPIA FANUC** CONTROL



**OLYMPIA Chuck** 

### OKUMA & HOWA # V-80R CNC "2-AXIS" VERTICAL TURNING CENTER





INTERIOR VIEW



CONTROL



REAR VIFW

ndicates Equipment Located in Bloomfield, CT

# ITY MACHINE TOOLS & CNC EQUIPMENT



### DAEWOO PUMA # 450-A CNC TURNING CENTER






INTERIOR VIEW

### DAEWOO PUMA # 400-B CNC TURNING CENTER





### DAEWOO PUMA # 250-MB CNC TURNING/MILLING CENTER







(New 1996) (4) MORI-SEIKI # SL-65B CNC Turning Centers W/ 35" Swing Over Bed, 35.4" Max. Turning Diameter, 22" Swing Over Saddle, Programmable Tailstocks, 35.4" Maximum Distance Between Centers, Z-33.9", X-17.1", 6.6" Diameter Spindle Bore, 5.7" Maximum Bar Capacity, 24" Diameter Three-Jaw Chucks, (12) Station Turret, Tool Pre-Setter, 4-1,010 RPM in (2) Geared Ranges, Chip Conveyors, 50/40 H.P. & Mori-MSC-516 (FANUC 16MB) CNC Control, S/N's 1291, 1295, 1303, & 1309

(New 1998) (2) DAEWOO Puma # 450-A CNC Turning Centers W/ 35.4" Swing Over Bed, 27.6" Max. Turning Diameter, 24.8" Swing Over Carriage, Tailstock With Programmable # 6 Morse Taper Quill, 62" Max. Dist. Between Centers, Cap. Z - 62", X - 14.5", 5.2" Spindle Bore, 4.6" Max. Bar Cap., 24" Diameter Three-Jaw Chuck, (12) Station Turret, 5-2,000 RPM Spindle Speed, Chip Conveyor, 49.6/40.2 H.P. & FANUC 18i-T CNC Control, S/N's PM1450154 & PM1450155

(New 2001) (2) DAEWOO Puma # 400-B CNC Turning Centers W/ 27.6" Swing Over Bed, 21.7" Max. Turning Diameter, 18.9" Swing Over Saddle, Tailstock With Programmable # 6 Morse Taper Quill, 41.3" Max. Work Length, Cap. Z - 43.5", X - 14.3", 5.2" Spindle Bore, 4.6" Max. Bar Cap., 18" Hyd. 3-Jaw Chuck, (10) Station Turret, 20-2,000 RPM Spindle Speeds, Chip Conveyor, Tool Pre-Setter, 37/30 H.P. & FANUC 18i-T CNC Control, S/N's PM351006 & PM351027

(New 2000) DAEWOO PUMA # 250-MB CNC Turning/Milling Center W/ Swing 22.44", 25.6" Length Cap., 10" Hyd. 3-jaw Chuck, 3500 RPM, Spindle Bore 3.03", (12) Station Turret, Tailstock, "C" axis, Tool-Arm, Chip Conveyor, Parts Catcher & FANUC 18-T CNC control, S/N P25M0174

MORI-SEIKI # SL-7A CNC Turning Center W/ Swing 35.8", Length Cap. 68.8", Cap. Z -61", X -15.7", Swing over Carriage 22.8", 19 1/2" 3-jaw power chuck, (12) Station Turret, Tailstock, Spindle Bore 4.13", Spindle Speeds 10-1800 RPM, 50 HP, Chip Conveyor & FANUC 6TB CNC Control, S/N 255

OKUMA # LC-40 CNC Turning Center W/ 15" Chuck, Swing 27",(12)-station turret, Chip Conveyor, Okuma OSP-3000 CNC Control, S/N 5407-0092

(2)OKUMA # LC-30 CNC Turning Centers W/ 12" Chuck, (12)-station turret, (1) with Chip Conveyor, Okuma OSP-3000 CNC Control, S/N 5408-0051, 7908-0045

OKUMA # LC-20 CNC Turning Center W/ 8" Chuck, 18" Swing, (8)-Station turret, Chip Conveyor, Okuma OSP-3000 CNC Control, S/N 5409-0081

AMERICAN CNC Turning Center W/ 22"x 60" Cap.,12" Chuck, (7) Station Upper Turret, (5)-Station Lower Turret, Tailstock, Chip Conveyor & General Automation CNC Control, S/N 79790/76

Indicates Equipment Located in Bloomfield, CT

IMPORTANT NOTICE: DUE TO STRICT GUIDELINES, TIME RESTRICTIONS & CONTINUING MFG. IN BOTH FACILITIES - ALL RIGGING & REMOVAL (OTHER THAN HAND CARRY ITEMS) MUST BE PERFORMED BY PEDOWITZ RIGGING CO. PLEASE CONTACT A.J. OR ANDY CONTI (888) 404-9142 FOR PRICING & SCHEDULING.



MORI-SEIKI # SL-7A CNC Turning Center



OKUMA # LC-40 CNC Turning Center



OKUMA # LC-30 CNC Turning Center

### **CNC "4-AXIS" HORIZONTAL MACHINING CENTERS**



OKUMA # L-50-N-DB "Flat Bed" CNC Chucking Lathe



VIEW OF OKUMA LH-50N TOOLHOLDERS

# CNC FLATBED & CHUCKING LATHES

(9) OKUMA # L-50-N-DB "Flat Bed" CNC Chucking Lathes W/ 43.3" Swing Over Bed, 39.4" Swing Over Carriage, 55" Maximum Distance Between Spindle Nose & Turret Face, 6-Station Turret, 6-7/8" Spindle Bore, 5-600 R.P.M., Travels: X - 26.625", Z - 47.1", 32" Dia. 3-Jaw Chuck, Chip Conveyor, 50 H.P., Okuma # OSP 2200L CNC Control, S/N's 0025, 0026, 0027, 0028, 0030, 0031, 0033, 0034



AMERICAN "Flat Bed" CNC Lathe W/34" x 108" Cap., 21" 3-jaw Chuck, Tailstock, 5-station & 4-station Turrets & General Automation CNC Control, S/N 80033/73 ☞

Indicates Equipment Located in Bloomfield, CT



O.K.K. # HM-80-S CNC Horizontal Machining Center



FANUC CONTROL



O.K.K. INTERIOR VIEW

(New 2004) O.K.K. # HM-80-S "Full 4-Axis" CNC HMC W/ (2) 31.5" x 31.5

W/(2) 31.5" x 31.5" Pallets, 360,000 Deg. Pallet Indexing (Full B-Axis), Max. Table Load Cap. 2,425 lb., Travels: X-39.37", Y-33.46", Z-32.29", CAT # 50 Spindle Taper, 35-10,000 R.P.M. Spindle Speeds, (60) Station Automatic Tool Changer, High Pressure Coolant Thru Spindle, 1.2"/34.6" Minimum/Maximum Distance From Centerline of Spindle To Top Of Pallet, 7.9"/40.2" Minimum /Maximum Distance From Center of Pallet To Spindle Nose, Chip Conveyor, 40/33.5 H.P., Full Coolant Enclosure, Chip Conveyor & FANUC 160is-M, S/N MA76637 <



HAAS # HS-1 CNC Horizontal Machining Center

(New 1998) HAAS # HS-1 CNC HMC W/ (2) 16"x 16" Pallets, (24) Automatic Tool Changer, CAT # 40 Spindle Taper, Travels: X-Axis 24", Y-Axis 20", Z-Axis 22", 710 IPM Rapid Traverse, Spindle Speed to 10,000 RPM, Brushless Servos, 20 HP Vector drive, Automatic Chip Conveyor, 16 MB expanded memory, Rigid tapping, Coordinate Rotation and Scaling, Macros, M-code relay board, Haas CNC Control with Pulse generator, Floppy disc, S/N 50456

# OVER (45) CNC MACHINES " 3, 4 & 5" AXIS AVAILABLE



SNK # FSP-100-V "5-Axis" CNC Horizontal Machining Center



SNK FRONT VIEW





WHITE-SUNSTRAND # S-80 "5-Axis" CNC Horizontal Machining Center



SIDE VIEW OF WHITE-SUNSTRAND





# CNC "5-AXIS" HORIZONTAL MACHINING CENTERS

(Full CNC Retrofit In 2004)
TOYODA # FHN-80T "5-Axis" CNC
Horizontal Machining Center W/
(2) 31.5"x 31.5" Pallets, 360,000
Deg Pallet Indexing (Full 8-Axis)

(2) 31.5"x 31.5" Pallets, 360,000 Deg. Pallet Indexing (Full B-Axis), Max. Table Load Cap. 3000 lb., Travels: X-39.37", Y-35.43", Z-31.5", CAT # 50 Spindle Taper, Spindle Speeds 20-4,000 RPM, (48) Station Automatic Tool Changer, 3.9"/31.9" Minimum/Maximum Distance From Centerline of Spindle To Top Of Pallet, 7.8"/35.8" Minimum /Maximum Distance From Center of Pallet To Spindle Nose, Chip Conveyor, Box Way Design. 20/15 H.P. #RNCK-501

Nose, Chip Conveyor, Box Way Design, 20/15 H.P., #RNCK-501 TSUDAKOMA 19-3/4" Diameter Rotary Table (A-Axis), Five-Axis Contouring Capability & FANUC 16i-M Five-Axis CNC Control, (New AC Servo Drives/Motors On All Axis's with Retrofit), S/N NM5965

### (CNC Retrofit 2000)

SNK # FSP-100-V "5-Axis"
CNC Horizontal Machining
Center W/ (2) 39.3" x 39.3"
Pallets, (90) Automatic Tool
Changer, No.50 taper, Table to
spindle horizontal 55.1", Vertical
39.3", X-Axis travel 60", Y-Axis
travel 56.3", Z-Axis travel 55.1",
Spindle head swivel "A-Axis"

150°, rotary Table Full "C" (4<sup>th</sup>-Axis 360,000), Spindle Speeds 10-4000 RPM, Max. Table load 5000 lbs., 30 HP Spindle, Tilting Spindle, Way covers, Thru Spindle Coolant, Automatic chip conveyor, (Retrofitted with MDSI CNC Control), S/N 450633

# (CNC Retrofit 2004) WHITE SUNSTRAND # S-80 "5Axis" OMNI-MILL CNC Horizontal

S/N 169

Machining Center W/ (60)
Automatic Tool Changer, # 50
Taper Spindle, 42" Dia. Table
with travel 48", Travels: Y-Axis
60", Z-Axis 54", Table Load Cap.
12,000 lbs., Spindle Speeds 104000 RPM, Contouring of head
150°, 25 HP drive, Way covers,
Hanson oil cooler, Semi-Coolant
Enclosure & Pendant Type
Micron OMN-Z/MWC10 CNC
Control with Pulse Generator.

Indicates Equipment Located in Bloomfield, CT

# CNC TURNING CENTERS - CNC MACHINING CENTERS - CNC COORDIN



CNC TOOL-SETTER



BROWN & SHARPE # 7.10.7 "X-CEL" "3-Axis" CMM



DEA # 10-TA-1202 CMM

# New 2008 FULL CNC DCC

WENZEL # XO-87 "X-ORBIT" Bridge-Type DCC CMM

### **WENZEL CNC CMM**




RENISHAW PROBE



VIEW OF WENZEL COMPUTER

### **ZEISS CNC CMM**

NEW COST OVER \$300K



VIEW OF PROBE CHANGER RACK



VIEW OF ZEISS COMPUTER



VIEW OF ZEISS 4th-Axis ROTARY TABLE



ZEISS "PRISMO" "4-Axis" Bridge-Type DCC CMM



VIEW OF LARGE GRANITE PLATE



VIEW OF GRANITE PLATE



VIEW OF STEEL LAYOUT-INSPECTION TABLE

### CNC COORDINATE MEASURING MACHINES-CMM'S

(New 2007) ZEISS "PRISMO" "4-Axis" Bridge-Type DCC Coordinate Measuring Machine W/, (New 2007), 400 mm Rotary Table (Removable), Measuring Range: X-35.4", Y-47.2", Z-27.6", (5) Station Probe Rack, ZEISS Probe, UMESS UX Universal Software, S/N 110451 (New 2008) WENZEL # XO-87 "X-ORBIT" "Three-Axis" Bridge-Type DCC Coordinate Measuring Machine W/ Measuring Range: X-31.5", Y-39.4", Z-27.6",# MCR20 RENISHAW 6-Station Probe Rack, #PH-10T RENISHAW Motorized Head With TP20 Probe (3.0 mm Diameter x 200 mm Length), Open DMIS Software, S/N XO805-135

(New 1990) BROWN & SHARPE # 7.10.7 "X-CEL" "3-Axis" Manual Coordinate Measuring Machine W/ Measuring Range: X-25.6", Y-39.4", Z-25.6", 3,000 Lb. Maximum Part Weight, PH-1 RENISHAW Head, Air Bearing Design, S/N 0990-118 ☞

DEA # 10-TA-1202 CNC Coordinate Measuring Machine, M-1H Renishaw probe, approx. cap. 40" x 64"x24"H, PC, S/N 545-1389

🖛 Indicates Equipment Located in Bloomfield, CT

# ATE MEASURING MACHINES - VERTICAL TURRET LATHES - BORING MILLS



MATSUURA # MC-2000V "4-Axis" CNC VMC




MATSUURA # MC-1000V-DC "Twin Spindle" "4-Axis" CNC VMC



VIEW OF CNC TOOLHOLDERS



MONARCH-CORTLAND # VMC-150 "5-Axis" CNC VMC



VIEW OF MONARCH TILTING 5th-AXIS TABLE



VIEW OF CNC TOOLHOLDERS

### CNC VERTICAL MACHINING CENTERS



MATSUURA # MC-1000V-DC "Twin Spindle" "4-Axis" CNC VMC W/ 2 (30) ATC's, # 50 Taper Spindle, Table Size 19 1/2" x 55", X -Axis 41.3", Y- Axis 20", Z- Axis 22", 3600 RPM, 25HP, Table Cap. 2200 lbs. & FANUC 11MB CNC Control S/N 85065018

MATSURRA # MC-1000V "4-Axis" CNC VMC W/ (30) ATC, Table Size 19 1/2" x 55", Travels: X-Axis 41.3", Y-Axis 20", Z-Axis 22",3600 RPM, Table Cap. 2200 lbs., 25HP Drive, 6M FANUC CNC control, S/N 81082291

MONARCH-CORTLAND # VMC-150 "5-Axis" CNC VMC W/ Tilting CNC Trunnion Type Tilting Rotary Table, (40) ATC, # 45 Spindle Taper, Table Size 36" x 84", Travels X-74", Y-30", Z-28", Table Cap. 5000 lbs., 45- 3500 RPM, 6" column risers, Way covers, 15 HP, Coolant System, GE-2000 CNC Control, S/N 88508

MONARCH-CORTLAND # VMC-150 "5-Axis" CNC VMC W/ Tilting CNC Trunnion Type Tilting Rotary Table, (40) ATC, # 45 Spindle Taper, Table Size 36" x 60", Travels: X-Axis 50",Y-Axis 30", Z-Axis 24", Quill travel 10", 45 to 3500 RPM, Way covers, 15 HP, Coolant System, GE-2000 CNC Control, S/N 85536

BROWN & SHARPE # 1500-VC "3-Axis" CNC VMC W/, (40) ATC, # 50 Spindle Taper, Table Size 30"x62", Table Cap. 4400 lbs., Travels: X-Axis 60", Y-Axis 30", Z-Axis 25", 15 HP, 4000 RPM, (Retrofitted 1997 with Mitsubishi CNC Control), S/N 517-3-348

O.K.K # MCV-500 "3-Axis" CNC VMC W/ (20) ATC, # 50 Taper Spindle, Table Size: 21 1/2" x 51", Travels: X-Axis 40", Y-Axis 20", Z-Axis 20" & Meldas 5000C CNC Control ,S/N 381



BROWN & SHARPE # 1500-VC "3-Axis" CNC VMC

Indicates Equipment Located in Bloomfield, CT

# CNC 4TH-AXIS ROTARY TABLES & INDEXERS

Standard, Tilting, Full 4th-Axis's, Heavy Duty all Kinds w/ Sizes From 12" to 50" including TSUDAKOMA, NIKKEN, KOMA, WALTER, Pratt & Whitney, Michigan, LaPointe, Rotab and More!!!!



VIEW OF TSUDAKOMA 4th-AXIS ROTARY TABLES



PRATT & WHITNEY 50" ROTARY TABLE



ROTAB ROTARY TABLE

# MACHINES HAVE LOW HOURS OF AEROSPACE USAGE





BULLARD 66" "Dynatrol" Vertical Turret Lathe

BULLARD 46" "Dynatrol" Vertical Turret Lathe

VERTICAL BORING MILLS / TURRET LATHES

BULLARD 66" "Dynatrol" Vertical Turret Lathe W/ Table Dia. 66", Max. Swing with Side Head up 72", with Side Head below Table 78", Travel of Ram Head 60", Vert. Travel of Turret Head 30 3/4", Swivel of heads ± 30°, Table Seeds 5-167 RPM, All Hard Ways, L.H. Swivel Ram Head, R.H. Swivel Square Turret with Power including and Dupli-matic Tracer on R.H. Side Head, Double Grip pendant, TDA Taper Attach. LH Ram Head, Pan & Coolant, 75 HP AC Drive, S/N 32544

BULLARD 46" "Dynatrol" Vertical Turret Lathe W/ 46" Dia. 3-jaw chuck, Swing with Side Head up 49", Swing with Side Head below Table 58", Height under Rail 40", Turret Head Vert. Slide Travel 26", Side Head Ram Travel 23 3/4", Table Speeds 7-250 RPM, Full Pendant, Swivel Square Turret Head on rail with Power Indexing, R.H. Side Head, TDA Attach., All hardened Ways, 50 HP AC Drive, Pan & Coolant, S/N 32434

MORANDO 47" Vertical Turret Lathe W/ Table Dia. 47 1/4", Max. Swing 59", Max. under Rail 49", Table Speeds 2, 9-252 RPM, Swivel Square Turret Head on Rail, R.H. Side Had, Acu-Rite Mill-Vision 2-Axis DRO, Full Pendant, Pan & Coolant, Hydraulic/Manual 3-jaw power chuck, Power Index, Hardened Rail, 50 HP DC Drive w/ MG Cabinet, S/N 675088

BULLARD 36" Spiral Drive Vertical Turret Lathe W/ 34" 3-jaw chuck, Swivel Pentagon Turret Head on Rail, R.H. Side head, Pan & Coolant, Fine Feeds, Newall 2-Axis DRO, 25 HP Drive, S/N 23552

BULLARD 36" Spiral Drive Vertical Turret Lathe W/ 34" Dia, 3-jaw chuck, Max. Swing 38", Max. Height under Rail 24", Turret Head Vert. Travel 26", Table Speeds to 84 RPM, Swivel 5sided turret head, Side Head, 20 HP Drive, S/N 20238

### ARGE QUANTITY OF BULLARD TOOLHOLDERS & TOOLING



& TOOLING

ates Fauipment Located in Bloomfield, CT



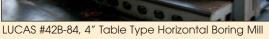
MORANDO 47" Vertical Turret Lathe




36" BULLARD VERT, TURRET LATHE

### TABLE TYPE HORIZONTAL **BORING MILL**

LUCAS #42B-84, 4" Table Type Horizontal Boring Mill W/ Table Size 48" x 86", Table Cross Travel 78", Vert. Travel 60", Table longitudinal Travel 74", Spindle Speeds to 1200 RPM, # 6 MT Spindle, Hardened Built-in 4-way Bed, Sony 3-Axis DRO, 20 HP Drive, Pendant, Rt. Angle Head, S/N 42B-2606



# LARGE CAP. BROACHING, GEAR & GRINDING MACHINES



FELLOWS # 36-8 Vert. Gear Shaper



FELLOWS # 36 Vert. Gear Shaper

### VERTICAL GEAR SHAPERS

FELLOWS # 36-8 Vert. Gear Shaper W/ 18" Column Risers, S/N 34235

FELLOWS # 36 Vert. Gear Shaper W/ 36" Column Risers, S/N 27616

### **ROTARY SURFACE GRINDER**



ARTER # B-30, 30" Horizontal Spindle Rotary Surface Grinder W/ 31" Dia. Magnetic chuck, Tilting Table, Swing 41", Max. Work Height 18", Wheel Size 20", Coolant System S/N 1106



SRHE-LAPOINTE # 50/240 Double Rail Horizontal Broach



VIEW OF 240" STROKE RAIL



LAPOINTE 240" STROKE BROACHING MACHINE

# UNIVERSAL CYLINDRICAL GRINDER



ERWIN JUNKER # BUA-J28 14" x 40" Cap.
"Universal" Cylindrical Grinder W/ Swivel
Workhead, 3-jaw chuck, Wheel
Balancer, Sony DRO, Steadyrest,
Universal Swivel Table, S/N 357107



VIEW OF LAPOINTE GE FANUC CONTROL



VIEW OF LAPOINTE

### **BROACHING MACHINES**

SRHE-LAPOINTE # 50/240 Double Rail
Horizontal Broach, tilt cradle feature,
Sony DRO, full pendant, stroke 240", GE
Fanuc power mate control, 50 HP DC w/
Reliance cabinet, S/N H70035

**LAPOINTE-DETRIOT # 150 Horizontal Broach**, single rail, 144" stroke, 25 HP DC Drive, S/N M556774002

LAPOINTE # 150 Horizontal Broach, single rail, 144" stroke, 25 HP Reliance DC Drive, S/N M546323003

SRHE-LAPOINTE-ELECTRO # 50/180

Mechanical Horizontal Broach, Single
Rail, 180"stroke, tilt cradle feature, 50 HP
DC Drive, Sony DRO, new Vickers
hydraulic unit, GE Silem VI S.S. Controls,
S/N H70025

LAPOINTE-DETRIOT # 140 Horizontal Broach, 140" stroke, single rail, swivel cradle attach., 25 HP DC Reliance Plus Max Pak Drive, S/N M54639010

LAPOINTE # H-50 Single Rail Horizontal
Broach, tilt cradle attachment, stroke 154",
25 HP DC w/ Reliance cabinet, S/N
M5463530006

XLO-LAPOINTE # SRH-E Horizontal Broach
W/ 2-rail hydraulic Broaching Stroke,
extra HD cradle attach., full pendant,
240" stroke, S/N 4819

Indicates Equipment Located in Bloomfield, CT

AUCTION SITE: 549 Cedar Street - Newington, CT Additional equipment location: 85 Granby Street - Bloomfield, CT

# **TOOLROOM • TOOL & CUTTER GRINDERS • LATHES**



BROWN & SHARPE 8"x 24" Hyd. Surface Grinder



REID # 612-H Surface Grinder



CINCINNATI-MILACRON # 2 Univ. Tool & Cutter Grinder



O.K. # 2 Universal Radius Tool & Cutter Grinder



HAMMOND # 51-07 (2) Headed Auto. Wet Buffing Machine

# Late Model BALL-SCREW FEED

### **GUN DRILL**

**ELDORADO # M-75** "MEGA" Horizontal Gun Drill W/ Stroke 15", Speeds to 11,740 RPM, Ball Screw-Feed, Hi-Pressure Coolant System, Rotary Work Fixture, 3 HP, S/N M-75-1032-509

### **CENTER LAPPER**

36" EX-CELL-O # 174 Center Lapper

### SURFACE GRINDERS

BROWN & SHARPE 8"x 24" Hyd. Surface Grinder W/ 6"x 18" magnetic chuck, coolant, S/N 523-824-587

OKAMOTO # 618 "Linear" Surface Grinder W/ 6" x 18" Fine Pole Electro-mag chuck, S/N 88654

(4) REID # 612-H Surface Grinders W/ 6"x12" magnetic chuck, S/N 14486, 14487, 14467, 14485

**HARIG** # Super-612 Surface Grinder W/ 6"x12" magnetic chuck, S/N 11184

### **BUFFERS AND D.E. GRINDERS**

BALDOR 12" DE Buffer/Grinder, S/N 116-691

Indicates Equipment Located in Bloomfield, CT

### **TOOL & CUTTER GRINDERS**

(2)**EX-CELL-O 6"** single end carbide tool grinders, A18, CK4017

(2) **DUMORE** Bench type tool grinders

(5) CINCINNATI # 2 Univ. Tool & Cutter Grinders, S/N 1D2T6T-330, D2T65-224, 1D2T5D-343, 1D2T5L-207, F5562-E-80-09-63

O.K. # 2 Universal Radius Tool & Cutter Grinder, S/N R80162

XLO-LAPOINTE Broach Grinder W/ 8 1/2" x 76 1/2" Table, 6 1/2" x 30" Tilting Electromagnetic chuck & Mitotoyo DRO, S/N AF92656

### **BUFFING MACHINE**

ACME # 52 Single Station Automatic Wet (3) Head Buffing & Finishing Machine W/ 6jaw chucks, S/N 23273

HAMMOND # 51-07 (2) Headed Auto. Wet Buffing Machine & Finishing Machine W/ 3-jaw work table, 3 HP, S/N 10522 and UC 20 Uni-Wash Unit, S/N 17697

### **BELT SANDERS**

POWERMATIC 6" Vert. belt sander WILTON 6" Vert. belt sander ROCKWELL 6" Vert. belt sander BALDOR 6" Grinder & 2" belt sander

**WILTON** 6" Vert. belt sander/12" disc sander, S/N 06112123

**ROCKWELL** 12" Disc sander **DELTA** 6" Vert. belt sander



XLO-LAPOINTE BROACH GRINDER

# **TOOLROOM • JIG BORERS • GRINDERS • LATHES**



ATLANTIC # 7000 JIG BORER



PRATT & WHITNEY JIG BORER



Bridgeport 2 HP "Series Special"



Kearney & Trecker # 3K Vert. Miller



OKK # MH-2P Plain Horizontal Miller



BOKO "Universal" Vertical Bed Type Miller



PRATT & WHITNEY 6" Vert. Shaper Slotter



VIEW OF BRIDGEPORT MILLS

### THOMAS INDUSTRIES APPRAISAL DIVISION

Accurate appraisals supported by over 56 years of conducting worldwide auctions and liquidations.



Call (203) 458-0709 for a confidential appraisal of your assets. One piece of equipment or an entire plant.

### **JIG BORERS**

PRATT & WHITNEY # M-1620, 2A Vert. Jig Bore W/ Table Size 16" x 32", 7" Column Riser, Heidenhein DRO, S/N 1006 ◆

(2) MOORE # 1 JIG BORERS

ATLANTIC # Series 7000 Vert. Jig Bore W/ Table 24" x 62", 1500 RPM, Sony DRO, S/N 7000-13567

### HORIZONTAL MILLS

HITACHI SEIKI # 3ML-P Plain Horizontal Miller W/ No.50 taper, 14" x 63" auto, cycle table, speeds 18-900 RPM, Arbor support, S/N N-4656

OKK # MH-2P Plain Horizontal Miller W/, No. 50 taper, 12" x 51 1/2" table, auto. Cycle, arbor support, S/N 2210

### **VERTICAL SHAPER-SLOTTER**

PRATT & WHITNEY 6" Vert. Shaper-Slotter

Indicates Equipment Located in Bloomfield, CT

### **VERTICAL MILLING MACHINES**

Bridgeport 2 HP "Series Special" Vertical Milling Machine W/4200 RPM, R-8 taper, 11" x 58" PF Table, Anilam 3-Axis DRO, S/N 6580S

**Kearney & Trecker # 3K Vertical Milling Machine** W/ Table Size: 15.5"x 64.5", # 50 Taper Spindle, 34" Cross-Travel, Power Downfeed, 15-1500 RPM, S/N 01-3656

BOKO "Universal" Vertical Bed Type Miller W/Table Size 31" x 51", No.50 Taper Spindle, Swivel Vertical Spindle, 1800 RPM, Newall D.R.O., Pendant Controls, S/N 165

(3)BRIDGEPORT "Series I" 2HP Vertical Milling Machines W/ 4200 RPM, R-8 taper, 9" x 42" PF Table, DRO, S/N 210722, 193203,193138, ■

(2)BRIDGEPORT "Series I" 1.5 HP Vertical Milling Machines W/ R-8 taper, 4200 RPM, 9" x 42" PF Table, 7" Column Riser, S/N 167831,165395

(2) EX-CELL-O 1.5 HP Vertical Milling Machines W/ 9" x 36" Table, 3800 RPM, S/N 6021455

# LARGE SELECTION OF TOOLROOM & CNC MACHINERY



MARLEY COOLING TOWER



OKAMOTO SURFACE GRINDER



CARBORUNDUM 20" Chop Saw

### **CHOP SAWS**

CARBORUNDUM 20" Chop Saw, S/N 20-15-

MILWAUKEE 10" Chop Saw





AMF SPIN TESTER W/ Updated Controls



PNEUMO AIR BEARING ROTARY GAGE W/ Controls



WILSON-ROCKWELL HARDNESS TESTER

### **DRILLS**

(2) CLAUSING # 2283, 20" Spindle Variable Speed Drill W/ Production Type Table, #3 MT, 2000 RPM, Power Feed, S/N 509719,

BUFFALO 18" Drill W/ No.3 MT Spindle **ORBIT 14" Bench Drill, S/N D2-500990** 



H.D. (3) to (18) DRAWER TOOL CABINETS



LODGE & SHIPLEY # AVS Engine Lathe

### **LATHES**

LODGE & SHIPLEY # AVS Engine Lathe W/ 24"x 72" Cap., 25-1500 RPM, Hardened Bed, 3-Jaw Chuck, Camlock Spindle & Threading, S/N 46300

WILLIS MICROCUT "Gap Bed" Engine Lathe W/ 14"/19"x40" Cap., Spindle Bore 1 7/16", Hardened Bed, Inch/Metric Threading, Taper Attach., 3&4 jaw chucks, 2000 RPM, Sony 2-Axis DRO, S/N 7829

SOUTHBEND 10"x 24" Toolroom Lathe W/ Collet closer, S/N C1-187AB

HARRISON "Gap Type" Engine Lathe W/ 16"/24" x 60" Cap., Spindle Bore 2 5/8", 3jaw chuck, faceplate, thread dial, 10 HP, S/N 401118-1586

LONG EM "Gap Type" Engine Lathe  $\ensuremath{\mathsf{W}}/$ 20/30" x 60", Spindle Bore 3 1/8", hard bed, thread dial, 3-jaw chuck, foot brake, speeds to 1600 RPM, Model LG-20005, S/N 960545

### SHOP & ARBOR PRESSES

**DAKE 50 Ton** H-Frame hyd. shop press **GREENERD** # 3 Bench arbor press (2)DAKE 1 1/2 Bench arbor presses

INGERSOLL Ram Type EDM Machine, S/N 21103

# FABRICATING • WELDERS • PLANT SUPPORT • PARTS WASHERS



WYSONG # 1096 (8'x 10G.) Mechanical Shear





#5V-16 VERTICAL HONE

### **VERTICAL HONES**

MICROMATIC # H-721 vertical hone, S/N 132 MICROMATIC # 723 vertical hone, S/N 203 MICROMATIC #5V-16 vertical hone, 16" Stroke, table size 18" x 24", timers, 10 HP, S/N 133 <

### **SHEARS**

WYSONG # 1096 (8'x 10G.) Mechanical **Shear** W/ 24" front operated power back gauge, 6' LH squaring arm, (2) front arms, S/N P7-537

PEXTO 12G. Hand Shear, 24" Throat, Mdl 241-6, S/N 12/58

**WEINRICH** # S Hand Shear

### SHEET METAL BRAKES

CHICAGO D&K # S-840 Apron Brake, 8' x 14aa., S/N 308135

CHICAGO # BP-314-6 Box & Pan Brake, 36" x 14ga. W/ Fingers, S/N 308134



PEXTO (36"x 16G.) Power Slip Roll



VIEW OF MILLER WELDERS



CRYSTAL PARTS WASHER



WILTON 6" Belt Sander



RIDGID # 535 Portable Pipe **Threading Machine** 



PROCECO PARTS WASHER

### WELDERS

MILLER # Syncrowave 500 TIG Welder W/ Cooler, S/N KB026534

MILLER DELTAWELD # 451MIG Welder W/ Miller digital wire feed & Cooler, S/N KB040043

HOBART # Mega-Arc 400 Welder, S/N 80WS15595

(2) MILLER # Syncrowave 300 TIG Welders, S/N JG011751, JF-899445

WESTINGHOUSE 300 AMP Welder, S/N J3149 LINCOLN 150 AMP AC Welder

LINCOLN # SP-125 Welder, S/N 10161-U1950613295

MILLER 50 AMP TIG Welder, S/N JH176637

### THREADER

**RIDGID** # 535 Portable Pipe Threading Machine, S/N EBE114380908

### SLIP ROLL

PEXTO # 3418-F (36"x 16G.) Power Slip Roll, S/N 59541

### PLASMA BURNER-CUTTER

THERMAL DYNAMICS # 50-XL Portable Plasma Cutter

### PARTS WASHERS

PROCECO # PC28X-36L-500SS Parts Washer, Max. Dia. 38", 28" Dia. Rotary table, 36" Height, S/N 99-121 (New 1999)

CRYSTAL CLEAN parts cleaning booth, 48"LR x 42" Deep

GRIEVE HENDRY Electric Oven, 80" x 120" x 72"H, Indust-ronics controller, carts, S/N 13721

cates Fauipment Located in Bloomfield, CT

# CAT LOADER • DUMP TRUCK • STEER LOADER • LAWN EQUIPMENT



ISUZU Turbo Diesel Box Truck



CATERPILLAR # 980 LOADER



TORO Z-Master Riding Lawn Mower



D&B # CDS-281 Chillers



MACK DUMP TRUCK



CASE STEER UNI-LOADER



HIGHWAY EQUIPMENT SALT SPREADER



MTA-SRL Air Dryer



### SPRAY BOOTH

**DEVILBISS** Spray Booth, 96"x120"x96"H.

### OIL STORAGE TANK

MASSACHUSETTS 2000 gal. Hydraulic oil storage tank

### MODULAR OFFICES

24'x24' 2-Story Modular office, w/ stairs (2)10'x16' Modular offices (2)15'x22' Modular offices

### **DUST COLLECTORS**

TORIT # A-30 Dust Collector, S/N 1G410484 **KGC** Dust collector (2)TORIT Dust collectors **RAPID** dust collector

### COOLING TOWERS

MARLEY Cooling Tower, skid mounted, S/N NC805560-AINC830-4G1GG

### AIR COMPRESSORS & RELATED EQUIP.

(New 2002) MTA-SRL Air Dryer, S/N 220009645

(2)**D&B** # CDS-281 CHILLERS, 350 PSI, S/N M9589, M9490

SPEEDAIR 7.5 Vert. Tank Air Compressor (3) Steel Air Receiver Storage Tanks

### **BOX TRUCK**

(New 2002) ISUZU # NRRHD Turbo Diesel Box Truck W/ 12' Box, S/N JALC4B14127006705

### **OUTDOOR MAINTENANCE EQUIPMENT**

MACK # OM-800 Dump Truck W/ Dual Axle, 25,000 lb. Cap., S/N 1100, Chassis # DM885SX

CATERPILLAR # 980 Front End Loader W/ Diesel Eng., 60,000 lb Cap. S/N 42H-789 CASE # 1740 STEER UNI-LOADER, S/N 9823352

WAUSAU 10' Snow plow, S/N 2344 Storm-Guard HD 8' Snow Plow w/ lights

HIGHWAY EQUIPMENT Salt Spreader w/ conveyor, S/N 86282

TORO # CCR-365 Snow Blower

TROY BUILT 3550 Watts Portable Generator **JACKSON** # 40 Cement mixing box

**STIHL** BR-400 Blower

TORO Z Master Commercial Riding Lawn Mower W/ 40" W Cut & Kohler SP-27 gas

KOHLER # DRO-10 blower attachment

IMPORTANT NOTICE: DUE TO STRICT GUIDELINES, TIME RESTRICTIONS & CONTINUING MFG. IN BOTH FACILITIES -ALL RIGGING & REMOVAL (OTHER THAN HAND CARRY ITEMS) MUST BE PERFORMED BY PEDOWITZ RIGGING CO. PLEASE CONTACT A.J. OR ANDY CONTI (888) 404-9142 FOR PRICING & SCHEDULING.

Indicates Equipment Located in Bloomfield, CT

# FORKLIFTS • CAT. DOZER • SNORKEL-LIFT • FLOOR WASHERS



UNO # 33 Electric Portable Snorkel-Lift



CATERPILLAR # D-4D Bulldozer/Tug



**ELECTRIC SHOP CART** 



HYSTER # S-155XL Fork Lift W/ 15,000 lb. Cap



HYSTER # H-60XL Forkliff W/ 6000 lb. Cap



VIEW OF PALLET RACKING



ADVANTAGE # 3800 Electric Riding Floor Scrubber/Washer



TENNANT # 235 Electric Riding Floor Sweeper



HYSTER Electric Pallet Truck

### **FORK LIFTS & PALLET TRUCK**

HYSTER # S-155XL Fork Lift W/ 15,000 lb. Cap., Solid Tires, Side Shift , 94.5 High Lift, S/N B024D02083M

HYSTER # H-60XL Forkliff W/ 6000 lb. Cap., Propane, Triple Mast, S/N C177B01770L CATERPILLAR # GC-15K1 Forkliff W/ 3000 lb. Cap., Propane, Triple Mast, Solid Tires, S/N AT81D01101

YALE # G51C-080-CFT-083 Forkliff W/ 7000 lb. Cap., Solid Tires, Propane, S/N A166053

HYSTER Electric Pallet Truck, 4000 lb. Cap., 36" length, S/N B218N15017F

### **BULLDOZER/TUG**

CATERPILLAR # D-4D Bulldozer/Tug (Less Blade), Series # D, S/N 78A5629

### MISC. MATERIAL HANDLING

Crane magnet 1000 lb Cap., 35" x 48" portable steel dump cart, (2)TUGIT Come-A-Longs, COOKE portable carrier, LEWIS SHEPARD walk behind lift, PRESTO 340 lb Cap. lift, (4) 25 ton ROLTOE hydraulic jacks, (1)10ton ROLTOE hydraulic jack, Fork lift fork extensions, Fork lift extension boom, Fork lift barrel attachment, (2)2000 lbs. Crane spreader beams

### (2)ROLL-OUT STORAGE RACKS

(2)2000 lbs. (each shelf) steel roll-out storage racks, shelf size 36" x 36"

### (4) ELECTRIC SHOP CARTS

(4)**EZ-GO** Electric riding shop carts

### **ELECTRIC SCISSORS MANLIFT**

UNO # 33 Electric Portable Snorkel-Lift, 500 lb.Cap., Max Height 32' 8", S/N 883160388

### PALLET RACKING & SHELVING

Large quantities of pallet racks and steel shelving

### FLOOR CLEANING MACHINES

TENNANT # 235 Electric Riding Floor Sweeper, S/N 235-3551

ADVANTAGE # 3800 Electric Riding Floor Scrubber/Washer W/ charger, S/N 1206217

Indicates Equipment Located in Bloomfield, C

# CNC MACHINERY • LATHES • MILLS • VTL'S



O.K.K. # HM-80-S CNC Horizontal **Machining Center** 



O.K.K. CHIP CONVEYOR & (60) ATC



O.K.K. HIGH PRESSURE COOLANT



DAEWOO Puma # 400-B CNC Turning Center



OKUMA # LC-20 CNC LATHE



O.K.K # MCV-500 CNC VMC

### **MISCELLANEOUS MACHINERY & EQUIPMENT**

HOTSY Portable pressure washer, MIZOGUCHI right angle milling head for CNC machining center, IMPERIAL NEWBOULD motorized indexer, PENN-SYLVANIA table scale, Portable steel job box, COATS 10.10 tire changer, Oxygen/Acetylene portable cart w/ gauges, Electric floor polisher, PIG spill kit, DAYTON 1JYU3 Fleet battery charger, CONDOR battery charger, E-Z ARM fume extractor, (3)18" x 30" x 12"Deep, matched set of T-Slotted angle plates, Shop Built Vibratory Media separator w/ Hako Vacuum, KNAACK Tool box, CHEM STATION Fiberglass tank, (3)Forklift maintenance platforms, SO-LOW Ultralow freezer, AER-**COLOGY** portable fume extractor, (3) DUMORE tool post grinders, bench type, WEL-

DON grinding fixture, SMOG HOG portable fume extractor, PARKER Hose crimper, PRYOR # V-2068 Marking Machine, S/N 206840422, **SIOUX** portable power washer, **DELPARK** filtration unit for grinder, (36)Ceiling mounted air cleaner/heaters, **DEVLIEG** T-Slotted angle plate, SWECO VIBRO Energy separator, (11) Flammable

storage cabinets, (7)CECOR portable oil suckers, (5)HILCO portable oil pumps, (3) 50 taper portable tool carts, (7)HUOT 50 taper portable tool carts, Portable shop Vacuums, (32) Pallet jacks and Much Much More!!

ates Equipment Located in Bloomfield, CT

### EX-CELLO # 452 "2-AXIS" "TWIN HEAD" **CNC VERTICAL TURNING CENTER**





DUAL 30" POWER CHUCKS



**CNC CONTROL** 



# LARGE ASSORTMENT OF CRANES - JIBS & HOISTS

(150) CRANES, HOISTS & JIBS
(4) P&H 5 ton double girder top running, OH Cranes, approx. span 30', pendant (2) P&H 5 ton double girder, top running, OH Cranes, approx. span 35', pendant P&H 3 ton double girder, top running, OH Crane, approx. span 35', pendant P&H 2 ton double girder, top running, OH Crane, approx. span 35', pendant (4) BUDGIT 1 ton single girder under-hung OH Cranes, approx. span 15', pendant BUDGIT 1 ton single girder under slung, OH Crane, approx span. 10', pendant

ALSO AVAILABLE: (Over 130) BUDGIT, CM, YALE, CHICAGO Electric & Pneumatic Hoists & Chain Falls



3 TON BRIDGE CRANE



5 Ton BRIDGE CRANE



FLOOR TYPE MODULAR JIB ARM



PORTABLE OIL SUMP SYSTEM



VIEW OF WIRE & ELECTRICAL SUPPLIES



VIEW OF GRANITE & STEEL SURFACE PLATES

### OIL AND COOLANT FILTRATION

**ABCOR** Coolant filtration system including (2) tanks, pumps, controls **ALLEN** Filtration system



Sizes From 12" x 18" to 52"x 100" (See Lot Catalog for your Size Needs)

### (15) GRANITE SURFACE PLATES Sizes From 18"x 24" to 72" x 144" (See Lot Catalog for your Size Needs)



VIEW OF MODULAR OFFICES



VIEW OF SHOP & PLANT SUPPLIES

72" ROUND GRANITE SURFACE PLATE

### INSPECTION & MEASURING

(2) AMF Proof Spin Testers, 48"Dia. Opening vacuum pump, S/N XLO-L-3163, XLO-L-8120 (2)EX-CELL-O Tool Pre-setters, LP-6 profile, DRO, S/N 492-178, 492-206 ECOI MICROSET Tool Pre-setter, No.50 taper, 17" length, projector, 2-axe D.R.O., S/N 80-10-187, (New 1996)

### LABORATORY TESTING DEPARTMENT

M&R optical microscope, Exhaust hood, FISHER SCIENTIFIC Isotemp 500 Series oven, ABRAMIN Machine, BRANSON Ultrasonic cleaner, DISERTOM-2 cut-of-Saws, (2) BARN-STEAD Water purifier, ORION AQUA fast tester, THERMADYNE NUORA II Stir plate, Cabinets, shelves, tables, Glass containers & beakers, UNIVERSAL UNITRON 7886 Microscope, MARVEL refrigerator, SCIENTIFIC SG5000 scale, SARTORIUS scale, TEMP-TROL viscosity bath

ndicates Equipment Located in Bloomfield, CT

# PLANT SUPPORT • RIGGING EQUIPMENT • MAINTENANCE SHOP





VIEW OF H.D. TOOL CABINETS



KNAACK TOOL BOX



ROL-TOE HYD. RIGGING JACKS



OVEN WITH LATE MODEL HONEYWELL CONTROLS



FORKLIFT BOOM EXTENTION ALPHIL SPOT WELDER





YALE 7000 Lb Cap, Forklift



VIEW OF DRILL & TAPPING ARM



CATERPILLAR Forkliff W/ 3000 lb. Cap.

### PLANT SUPPORT & MISCELLANEOUS

Including: (55) pieces of KM63 Kennametal quick change Toolholders, wire and electrical spares, electronic spares, plumbing, cooper piping, tool steel, Lathe tooling, Bullard tooling, R-8 Bridgeport tooling, milling vises, drill vises, tie downs & set-up tooling, tables, vises, shelving, cabinets, supplies, maint. supplies, turning tools, No.50 arbors, cutters, drill bits, Right Angle heads, boring heads, boring bars, tapping equip., collets, collet chucks, 3&4 jaw chucks, carbide tooling, carbide inserts, chuck jaws, carbide tooling, carbide inserts, chuck jaws, misc. burning & welding equip. & supplies, c-clamps, hardware, belts, bearings, pumps, motors, diving heads, rotary tables, indexers, angle plates, ladders,, lighting, floor fans, work carts, portable carts, trash containers, grinding heads, milling heads, reamers, shop furniture, stock racks, pallet racking, steel shelving, misc. material handling equip., hand truck, dollies, hydraulic jacks, welding fixtures, plant support, Huge quantities of No.45, No.50, No.40 CNC Toolholders w/ tooling, Right Angle tools, milling, vises, PMP2 Renishaw probe, (7) Kennametal Toolholders, Hi-Speed spindle, boring bars, cutters, end mills, spade drills, drills, retention knobs, carbide tooling, inserts, tool racks, shelving, etc.



HUOT CNC TOOL CART

ates Equipment Located in Bloomfield, CT

# **MAJOR LIVE ONSITE & WEBCAST AUCTION**

# **AUCTION INFORMATION** LIVE ONSITE & WEBCAST AUCTION 400,000 SQ. FT. MULTI-MILLION

DOLLAR AEROSPACE MFG AUCTION
CNC MACHINING & TURNING CENTERS • CNC VTL'S
MACHINE TOOLS • INSPECTION TOOLING • PLANT SUPPORT

# BEACON INDUSTRIES



**LOCATION #2:** 

85 GRANBY STREET - BLOOMFIELD, CT

Sale Date: Wednesday, AUGUST 14th, Starting at 10:30 AM (ET) Newington Site ONLY

**Inspection Date:** Tuesday AUGUST 13th, 9 AM TO 5 PM

IMPORTANT NOTICE FOR INSPECTION

NOTE: THE AUCTION WILL TAKE PLACE ONLY AT THE NEWING-TON, CT. FACILITY. (BLOOMFIELD ITEMS WILL BE SOLD THEATER STYLE IN NEWINGTON ON AUCTION DAY AUGUST  $14^{\text{TM}}$ ).

Buyer's Premium: 15% Onsite & 18% Webcast

### **Webcast Bidding**



Register at www.bidspotter.com



THOMAS INDUSTRIES 2414 Boston Post Road Guilford, CT 06437-2310

(203) 458-0709 Phone (203) 458-0727 Fax www.thomasauction.com IMPORTANT NOTICE: DUE TO STRICT GUIDELINES, TIME RESTRICTIONS & CONTINUING MFG. IN BOTH FACILITIES - ALL RIGGING & REMOVAL (OTHER THAN HAND CARRY ITEMS) MUST BE PERFORMED BY PEDOWITZ RIGGING CO. PLEASE CONTACT A.J. OR ANDY CONTI (888) 404-9142 FOR PRICING & SCHEDULING.

### **Onsite Registration**

Onsite registration is on the morning of the sale. In order to obtain a bid paddle a \$100.00 refundable fee is due at time of registration.

Disclaimer: Auctioneer is not responsible for errors, omissions, additions or deletions. Items offered may not necessarily be sold as described and/or photographed. Buyers should verify all aspects of their potential purchases during inspection as all items offered will be sold "as is, where is" with all faults. Please check with the auctioneer's office for additions or deletions.

### **Proxy Bids**

If you are unable to participate in this sale Proxy Bids are accepted. Proxy bids may be submitted online directly from the lot catalog or call (203) 458-0709 for a proxy bid form.

### TECHNICAL INFORMATION

Tom DeCosmo (413) 478-0030

### PAYMENT INFORMATION

Irina Lekhmus (203) 458-0709 X108

### **ONSITE INFORMATION**

Jon Standish (203) 915-3430



### **THOMAS INDUSTRIES** APPRAISAL DIVISION

Accurate appraisals supported by over 56 years of conducting worldwide auctions and liquidations.

Call (203) 458-0709 for a confidential appraisal of your assets. One piece of equipment or an entire plant.



Guilford, CT 06437-2310 (203) 458-0709 • (203) 458-0727 Fax http://www.thomasauction.com





FORWARDING SERVICE REQUESTED

# MAJOR LIVE ONSITE & WEBCAST AUCTION

Surplus to the Future Manufacturing Requirements of

### **Beacon Industries**

### **Auction Location:**

549 Cedar St, Newington, CT Location #2: 85 Granby Street - Bloomfield, CT

### **SALE DATE:**

WED., AUGUST 14th, 10:30 AM (ET)

### **INSPECTION:**

TUESDAY, AUGUST 13th, 9 AM TO 5 PM PLEASE SEE PAGE 19 FOR IMPORTANT INSPECTION INFORMATION & SCHEDULE

Buyer's Premium: 15% Onsite & 18% Webcast

# LIVE ONSITE & WEBCAST AUCTION



ZEISS "PRISMO" "4-AXIS" BRIDGE-TYPE DCC CMM



DAEWOO PUMA # 400-B CNC TURNING CENTER



O.K.K. # HM-80-S CNC HORIZONTAL MACHINING CENTER

Surplus to the Future Manufacturing Requirements of Beacon Industries

Newington and Bloomfield, CT

SALE DATE: WEDNESDAY, AUGUST 14th, 10:30 AM (ET) INSPECTION: TUESDAY, AUGUST 13th, 9 AM TO 5 PM



WHITE-SUNSTRAND # \$-80 "5-AXIS"
CNC HORIZONTAL MACHINING CENTER